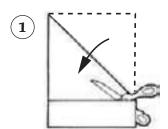
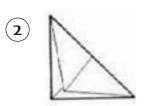


Pyramid Fold


- **1.** Fold a sheet of paper into a *taco*, forming a square. Cut off the leftover piece.
- **2**. Fold the triangle in half. Unfold. The folds will form an X dividing four equal sections.
- **3.** Cut up one fold line and stop at the middle. Draw an X on one tab and label the other three.
- **4.** Fold the X flap under the other flap and glue together. This makes a three-sided pyramid.

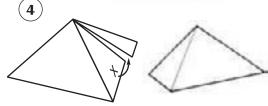
Label front sections and write information, notes, thoughts, and questions inside the pyramid on the back of the appropriate tab.











Use to make mobiles and dioramas.

